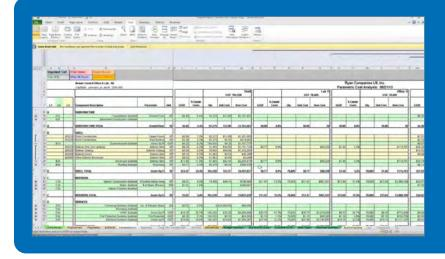


Why choose The EDGE[®] software over Microsoft[®] Excel?[®]



Are your spreadsheets complex with multiple worksheets and cells referring back to other sheets?

Are your estimates consistent between estimators or bids? Is it easy for you to review your bids? How do you make sure you are not overbidding or underbidding?

ACCURATE ESTIMATES IN LESS TIME

The EDGE® Estimator is a professional-grade, all-in-one, estimating and takeoff solution for commercial subcontractors. It's robust and detailed enough for bids of any size, customized for your trade, and intuitively designed to help new and seasoned estimating professionals work smarter, bid sharper, and build better. Builder Built. Pro Preferred.®

THE COMPETITION IS FIERCE

Margins are tight. Schedules are aggressive and you're competing against more companies. To win more work and guarantee the profitability of every project, you have to build more estimates with more speed and more accuracy. In this more, more, more world, one thing is certain: Yesterday's estimating methods will no longer cut it.

BUILT BY CONSTRUCTION EXPERTS WHO UNDERSTAND YOUR BUSINESS

For over 30 years, The EDGE has been the software of choice for construction subcontractors. Built by tradesman, for tradesmen, The EDGE is designed around your workflow, not how software people think you should estimate. **44**In a little over 6 months after the implementation of The EDGE Estimator software, we tripled the amount of proposals we sent out.**11**

—Samuel M. Imbriaco General Manager, Architecture Roof Systems, LLC



MEASURE, PRICE, REVIEW AND MANAGE WITH THE EDGE®

A process of steps with The EDGE Estimator that helps you prepare more bids in less time with greater accuracy

MEASURE

While other electronic takeoff solutions enable you to measure and send takeoff quantities to your estimate through an application "integration," The EDGE is the only software that has takeoff and cost estimating in one application. With the takeoff built in, you can:



PRICE

Building bids can be tedious and time consuming when using outdated applications like Excel®. One wrong mouse click or keyboard entry can be frustrating or worse, your estimate is wrong. We believe in building software that helps you and has "SMART" features and functionality.

Instant, real-time updates of materials and labor as you are performing your takeoff.

Sec. 1		-54	section Section		To:		Conde	Sons										Latin
Same Pro-	e Siana	-					••		• H =			87		0	an liption	Colores	New Cyclinson	
		1.1	designed.	sectory 1	80.7	Nation 1	weeks 7	10.00 T	nae, T e	tation T	nativ T to	ntay 7 🖘	Instead of a	unter 1			-	a Res Court
100 (M)	•		Carliel MITTOPE Rate: 47	3794.0		BRIDELING.	(Distant	1.00	104.0	540	6.0	. 85.86		114.000		41.83		
	•		Same 2" Incombined Story 2 527 W	687-81	10	0.07.01	13.000		86.70	- 18-25	6.81			174.000	1.08	18.28	\$434	479.42
- 14	•		New West Trains	145868		1441.448.178	110.000	5.00	4,005,366	5.05	4.30	41.00		554.008	1.00	54.17		
- m	•		Install Addressed 5 4/0" Insulfant @ Co	214	19	\$204.000	110.000	5.89	-570	1.00	6.8	41.00		Shiuter	4.00	631	them.	Marc
• • •	•		Install Additional 3 127" Insulfact III Pro-	20500	10	32.449.407	115.000	1.00	46.02	5.00	8.00	-		176.000	1.00	6.02	8,689.59	1.08
			Medanitaly lates 10 P = 100 P in	arrise.	10	10.100.000	516.000	5.86	101.24	5.00	4.86	41.00	+	854.008	1.00	16.40		1,000.
			Madazinaly Summ 7 4" a 1997 1" Sun	11547	-16	91.636.675	\$16.000	1.00	46.79	5.00	6.00	41.00		114.000	1.00	1.04	_	-
			Madanitally faster 7 If a 199 If 140	18-0	10	21241404	110.00	3.00	27.00	2.00	6.00	-		124.000	1.00	6.79	California 200	UND PS Raws -
			Mediantaly Select 17 x 100 17 345	10 Autoritat		1988,445,447	110.000	5.88	1,764.01	5.00	4.00	-		154.000	5.00	415.41	Canadiana	
- M			Later for the Parking W	945.52		96870.047	516.000	5.00	-	5.00	6.00	100	*	114.000	100	20.00	Regar.	Athing Speed
- m	•		Later for Carb Flatting	1004		01.000.00T	111.000	1.0	10.00	1.00	6.8	-		114.000	1.00	28.75		
	•		Labor for float (hair	118	-04-	575.000	115.000	5.00	1.4	5.00	6,0	-	1	154.009	1.00	0.05	Section	Sailor 1
-			mature bet laying for	005.01		9575.242	1-6-000	1.00	-	5.00	6.00	-	+	111.000	1.00	19.49	Scenares	Simpro 1
			Install IT Cartilianan Cleat	1.000.02		110.00.00	110.000	1.0	41.01	1.00	6.8	-		114.000	1.00	0.17	54	Printland A
												-		114.000	1.00	-		

Database of Trade-specific conditions.

Unlike other solutions that provide a starting point or give you generic terms that fit all trades, The EDGE has the most comprehensive list of manufacturespecific components in the estimating software industry.

						edition to Page		August 1			e.
		٠	Herternet's Manage 792 IV		ar later	Conditions	Conditions to add	All view	1862753	27648	í
		٠	Andreway States (1928)	-		mar Postarreak R	case # michroom #	1507	100,724	10.21	
en (%)		٠	Historials States TVI N	100	51	LUP AN OFTER	Los January 1	1104	180,754	16.21	
		٠	Industry States TV 8		Lingen 7 December	C. WEI THREE-SHORTS		819.0F	100,754	10.21	
- OF		٠	Internet internet into in		IN METALERY BY BOURS ANALYSING CHURCH SHE THE	E. com . Maa der pielder in festeration of Adore		1507	100,154	18-21	
	. 8	٠	Marketonia Market Pri M		IS IPT INSULT OF DRUPS INVERTIGATION CONTRACTORY CONTRACTORY AND INC.	L, HAR HELL AND THE PACEN THREE BEY, MY		anar .	100.004	16.31	
	. 8	٠	Marketonia (Market Pri A		The average of general environments and the strength and even	C, TEE MEL SUB-PUT AND TA THOUGH DOCUM		1934	100.004	19-10	
			And wanted a strating that he		CONTRACTOR AND A CONTRACTOR AND A CONTRACTOR	Little was known perfection before percent		1934	100.004	18.20	
	- 8		that failing 17		to be available to accur and a court in the court of the	C. USE CARE ALCOHOL PLACE PARAMETERS BY		6/02/9	HOURS	400	
-	- 8		dest famory 10"		In the second to defer a second case of the second se	Cost Cast Automation		479.70	14122-10	-	
-	- 2		machanery tr		IS POINT IN DUST INSPECTING INVESTIGATION AND	LOW DIMAGN AND DECK MALL		6296-070	14127-10	-	
-	-		Last Particip		TO BE THE THE REAL PROVIDED AND AND AND AND AND AND AND AND AND AN	C, THE SHAROCH (DAY (DAO) TO DAO)		47644	10,000	1.00	
	-		Gastilehop		to an one of a second s	Con. Interdoctor Controls		Chird.	1000.00	1.00	
-	- 8		Balliness W		GERTELENGER FOR DOURS NEWFOCKEE LANAUTURE VERTER 10 Mil UNIO PERSON NUMBER (1993) IRLANDAR WITTE	1,100 HANGTO TORINO 1,100 HANGTO FOR		876,20	1422010	-	
-	-		Las failure			LOW BOLLEY ALL	(house)	2342.0	11000	-	
	-		Law Dates	-				They	10000	-	
		-	Barban				tara year (Date)	822.19	1403	107	

- Eliminate the risk of data transfer corruption or conversion errors
- \cdot Avoid manual data entry mistakes
- Easily view the Takeoff and Estimate at the same time on two different monitors, not two windows on one monitor.

Trade-specific language. Built by tradesman, for tradesman The EDGE® Estimator uses words that you understand, customized to your trade. You won't see SF in pitch or have to manually choose how pitches are ordered.





What-if Analysis. Whether you need to do a value bid, change order or prepare variations of a bid, simply copy that scenario and change what you need.

SMART feature Bidding in a different region? The **Locale list** provides a central repository for you to keep fixed prices based on region. Whether it's labor rates, taxes or permit costs for a region or union vs. non-union jobs the Locale list provides a way for you to adjust and save variable fees needed for your estimate.





Do you have changes? Simply find and replace, and all instances are updated everywhere. For example, if it's a piece or part, the material is updated and recalculated wherever it is referenced.

REVIEW

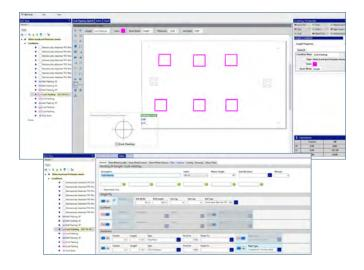
Reviewing multiple estimates from multiple estimators can be challenging, but with The EDGE you can view the total costs broken down by project, view your material, labor and other fixed costs in real time while making changes on the fly from any screen.

****	and Austing State Summer				10				
	Courses and	Plan David	Matter	Markey 5	One file	Carlotte	then .	1000	
•	Reteriol							\$1,916.6	
	Banding Memoial	BELINE US			\$86.116.75	VIBANUSS		\$1,916,6	77.02
	Schill Marty-cal	\$408,000			\$4.50.000	34.96/30			
	Testeners & Pares	SHITCHARM			\$121 (194,829)	91(11494/50)		Series .	REALIZED
	Subsect Menural	\$425 791,801			525 10 20	574513030			
	Sec		1128.		SAUD-FERT	BUH100		Raufo	
	Rotal Motorial	Source Restauro			BETWOET AND	STRUMUNO		Martine	Total Mandoon
	Labor							8,689,59	1.086.20
Ľ	further upon	5000 725 625			108.726.65	activity of	129x23	0,009.39	1,000.20
	Flashing Later	DO HALLIN			BATTATE LODG	63675550	011.27	Log 1	
	Simil house Labor	500300708			\$24/00 F28	\$25,477510	80.0		
	Schol Sale Labor	\$54,001738			\$24,094,729	\$26487790	and an	847.	47
	Submer Labor	5656475479			DELETER S	991247630	diamoni .		
1	Resiler		40.8%		\$271,238,758	town commonly.		Print to Salt	25.00
	Robert Labor	Sevenness			BRICHINGS	Sheet Tool	Lamon .	Once Marker & Sell	
	1.004							manufer 10	
	Barady	\$7.000.000			12 10 10 10 10	10,000,000		00 Per Manulay	6.7
	Subtrai Diter	\$7.800.080			\$7.000.000	\$1-2940-52		1.0.0	
	Total Diles	\$1306.0vm			\$7,500,000	ph/mer/sig			
	Automa TacChana	\$1273.30540			\$130,040,000	FURSING	1100.00		
	Overhead		11.005		LOCUTION I	STIR METO			
1	Sections				PUBLICATO .	Sumking of			
	Public		15.00%		\$315 315 etc.	3452.52995			
	Contract Annual				\$1,816,877,671	Scholause.			
	Acres 1		1.000		A 100	al manufi			

Audit Trails? In Excel, it's challenging and time consuming to determine changes. The EDGE has many SMART features that show if a change occurred and by how much.

SMART	
feature	

What was done and where? Go to the Takeoff and see what was measured and the items listed behind the condition.



Change in materials or labor? The Change column displays an up or down arrow to indicate an increase or decrease and Prod Mult column will show you the percentage of change. To see the details of the change, simply double click the row.

	orial Drive	-							214	-		0.0			m	0	- land	tations 1 -	Name Taxana	
-	-			have a	to the T	-	Second 1	_		_		_	_	-	_		writer i be			
1		-	-	Cable OF THIS Law. C.	4 746.45		No. Of Concession, Name	0.00		175.0		1.44	1.1			tid and	No.	1.10	Perint	Net Cert
	-	1		Andrea 1" Accordingly Things 2 ADP in		6		Lot and	1.	-					- 2	-	-	0.0	\$114	410.41
				That Well Instea	NAME:	2	144,004,007	D.III	-	871.0	1.4	100	1.0	10.40		111.00	0.8	10.0		
	-				11.41	10	114.34	127.643	1.44		+	1.40		11.00		111.000	A and	6.00	True I	Time
				need Address 1 517 Institut II ft	(mark)	10	-				4		4.00	21.00		and one	1.00		6,688.21	836.03
	-			Reducted, Same IT F + 100 F for	1420	10	1	TRAM S		013		1.00	1.00	-		814.000	1.0	11.40		
	-			Beckelering Factor 2 P + 107 P Sec.	1942	10	FORMER PARTY	111.000	1.48	38.0		1.84	4.00	4144		10.00	6.00	4.00		
	-	٠		Michaeloby Roma 7 8' + 107 2' 101	1944	46	\$1.000.000	\$15.000	5.00	-		140	4.00	-		-	- 540	4.74	Manhamately Castle	ALC: NOT A REPORT
	-	٠		Burlandody Factor 7 17 a 187 7 141	128428		10.01.02	11121	1.00	6788.0		1.80	6.00	-1.00		110.000	1.00	451.46	Water States 1	Wertrant at a
		٠	ł.,	Liberthe Well Facility 19"	81/0	14	\$4,000,040	111.000	5.88	195.0		1.80	8.00	-		\$50.000	\$46	25.00		Attached (W)
		•		Later for Carts Facility	4941	10	\$1.000 Lint	\$15,000	1.00	199.0		1.44	4,00			111.000	540	6.5		Resident
		٠		Laker for Real Date	2.88	-	101.010	212.346	1.36	8.0		1.40	6.0	45.88		EXC. INC.	1.89		Page .	Altered and Antonio pages.
		٠			85.0	9	Material Contract	10.000	5.00	-		1.64	1.0	***		100-888	540	11.48	Same .	Sector 1
		٠	۰.	And Printeens Fed	189-01	18	574,564,485	111.000		621.0		1.44	4.00	4.4		pai.me	1.00	4.9		Surgers 7
				Relation of Coping Cap	81.2	18	84,011,040	ETLINE.	1.36	100.0		1.80	6.0	10.00		Kolume.	1.00	21.00		Bundland and

Smart Labor[®] dynamically adjusts your labor rate on any factors that could slow down or speed up the installation




Reports are customized by trade and provide the most relevant information requested by EDGE® Estimator users. And if one of the default reports doesn't fit your needs, you can customize any report or create your own.

MANAGE

Whether you need to share with field personnel, subcontractors or accounting—The EDGE has all the information in one place. Project managers or owners can easily communicate directly from the application. The detailed reports can be exported with ease, making you more accurate, efficient and consistent anytime, anywhere.

WORKING TOGETHER IN THE SAME WAY

The focus of The EDGE is on speed and accuracy. We don't tell you how to estimate but rather provide a platform to create standards. And with network and cloud options, multiple estimators can work on the same bid, estimating different sections of the bid at the same time while sharing conditions and labor rates, so all estimates are the same ... across all bids or company-wide.



FOR MORE INFORMATION:

visit **www.estimatingedge.com**, call **844-334-3378**, or email **sales@estimatingedge.com**

Bid sharp. Build sharp.

561-276-9100 | www.estimatingedge.com

© 2022 The Estimating Edge LLC. All rights reserved. The Estimating Edge, the E logo, The EDGE, and Bid sharp. Build sharp., and Smart Labor are registered trademarks of The Estimating Edge. Other products or services may be trademarks or registered trademarks of their respective companies. 0922